31 May 2017<sup>1</sup>

### **FUND OBJECTIVE**

NB Private Equity Partners Limited ("NBPE" or the "Company") is a closed-end investment company registered under the laws of Guernsey managed by NB Alternatives Advisers LLC (the "Investment Manager"), an indirect wholly owned subsidiary of Neuberger Berman Group LLC.

Our investment objective is to produce attractive returns on capital by investing directly into Private Equity backed companies with a focus on capital efficient strategies while managing risk through portfolio diversification. NBPE pursues diversification across capital structure, asset class, vintage year, geography, industry and sponsor.

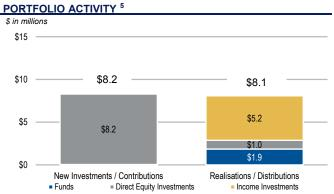
MANAGER COMMENTARY

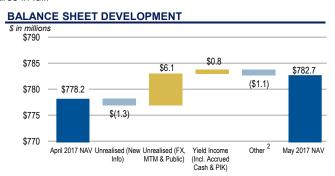
### **FUND MANAGER: NB ALTERNATIVES**

- 30 years private equity investing experience
- Approximately \$50 billion of commitments managed
- Stable team with over 110 investment professionals with global presence
- Investments with over 200 private equity firms

During May, NBPE funded \$8.2 million to additional direct equity investments in ProAmpac, a leading global flexible packaging company; Vertiv, a provider of data center infrastructure, and LGC, a life-science measurement and testing company. NBPE received \$5.2 million of distributions from income investments, of which \$2.1 million was received as a result of the exit of royalty notes in a biotechnology company, and the remaining distributions consisted of principal and interest payments. NBPE also received \$1.0 million from equity co-investments, consisting of proceeds received from a recapitalisation and escrow payments. Fund investments distributed \$1.9 million to NBPE during the month.

In addition, during the month Gardner Denver (NYSE: GDI) completed an initial public offering on the New York Stock Exchange on 12 May 2017. Finally, at the end of May, NBPE repaid its remaining 2017 ZDP Shares in full.





# **NET ASSET VALUE DEVELOPMENT**

(\$ in millions, unless otherwise noted)	04.14 00/=	
Summary of NAV of Ordinary Shares	31 May 2017 (Unaudited)	30 April 2017 (Unaudited)
Direct Investments	(Ullauulleu)	(Ollaudited)
Direct Equity Investments	\$500.1	\$487.0
Income Investments	\$139.3	\$144.4
Total Direct Investments	\$639.4	\$631.4
Fund Investments	\$144.9	\$147.2
Total Private Equity Investments	\$784.3	\$778.6
Cash and Cash Equivalents	\$62.9	\$79.6
Credit Facility Outstanding		Ψ.σ.σ
2017 ZDP Share Liability	-	(\$15.5
2022 ZDP Share Liability, incl. Forward Currency Contract	(\$66.3)	(\$66.4
Net Other Assets (Liabilities), incl. Minority Interest	\$1.7	\$1.9
Net Asset Value	\$782.7	\$778.2
Net Asset Value per Share *	\$16.04	\$15.95
Net Asset Value per Share Including 2017 Dividends *	\$16.29	\$16.20
Net Asset Value (GBP per Share)	£12.44	£12.31
Closing Share Price (London Stock Exchange)	£10.70	£10.22
Premium (Discount)	(14.0%)	(17.0%)
Summary of Private Equity Exposure		
Estimated Fair Value of Private Equity Investments	\$784.3	\$778.6
Adjusted Unfunded Private Equity Commitments**	\$23.3	\$24.5
Adjusted Total Private Equity Exposure	\$807.6	\$803.1
Private Equity Investment Level	100%	100%
Cash + Undrawn Committed Credit Facility	\$212.9	\$229.6
Adjusted Commitment Cover Ratio**	914%	937%
(In £)		
Summary of the ZDP Shares		
2017 ZDP Net Asset Value per Share ***	-	168.72p
Closing Share Price (LSE) for 2017 ZDP shares	-	169.50p
Premium (Discount)	NA	0.5%
2022 ZDP Net Asset Value per Share ***	102.82p	102.48p
Closing Share Price (LSE) for 2022 ZDP shares	106.75p	106.50p
Premium (Discount)	3.8%	3.9%

## ORDINARY SHARE INFORMATION

Trading Symbol:	NBPE
Exchanges:	Euronext & LSE
Euronext Admission Date:	25 July 2007
LSE Admission Date:	30 June 2009
Traded Currency:	GBP (LSE); USD (Euronext)
Bloomberg Ticker:	NBPE NA, NBPE LN
Reuters Ticker:	NBPE.AS, NBPE.L
ISIN:	GG00B1ZBD492
Common:	030991001
Semi-annual Dividends:3	\$0.25 per share
Annualised Dividend Yield:3	3.7% on share price, 3.2% on NAV

# **ZDP SHARE INFORMATION**

Trading Symbol:	NBPP	
Exchanges:	LSE	
Admission Date:	16 September 2016	
Base Currency:	GBP	
Bloomberg Ticker:	NBPP:LN	
Reuters:	NBPEO.L	
ISIN:	G00BD0FRW63	
SEDOL:	BD0FRW6	
GRY at Issuance:	4.0%	
Share Life:	30 September 2022	
Capital Entitlement:	126.74p	

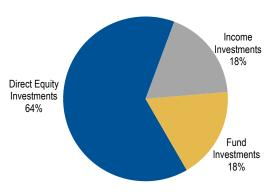
<sup>\*</sup>As of 31 May 2017 and 30 April 2017, there were 48,790,564 class A ordinary shares and 10,000 class B ordinary shares outstanding, with 3,150,408 class A ordinary shares held in treasury.

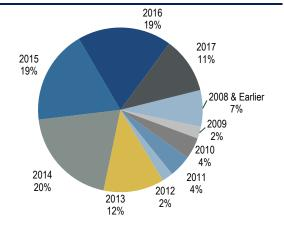
\*\*\* Unfunded commitments are adjusted for amounts the Manager believes are unlikely to be called. As of 31 May 2017 (30 April), unadjusted unfunded commitments are \$251.4 million (\$261.0 million), total private equity exposure is \$1.0 billion (\$1.0 billion) and the unadjusted commitment coverage ratio is 84.7% (88.0%).

<sup>\*\*\*</sup> As of 31 May 2017 there were 50,000,000 2022 ZDP shares outstanding. As of 30 April 2017, there were 7,109,599 2017 ZDP shares and 50,000,000 2022 ZDP shares outstanding. Note: Numbers may not sum due to rounding.



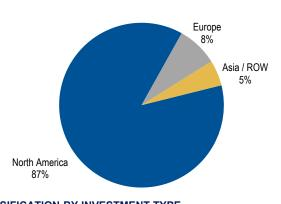
## YEAR OF INVESTMENT BY FAIR VALUE

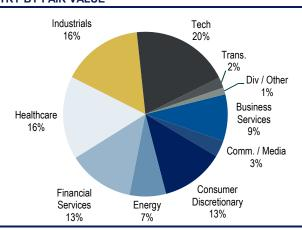




# **GEOGRAPHY BY FAIR VALUE**

# **INDUSTRY BY FAIR VALUE**





# **DIVERSIFICATION BY INVESTMENT TYPE**

(\$'s in millions)

\$200

\$100

\$0

■ Funds

\$900 \$784.3 \$800 \$700 \$139.3 \$600 \$500 \$400 \$500.1 \$300

\$144.9

■ Direct Equity Investments

Top 3 Income Investments by NBPE NAV (excluding credit opportunities investments)

- Linxens: \$10.0 million
- Schumacher: \$9.7 million
- Dubois Chemical: \$9.2 million

Top 3 Direct Equity Investments by NBPE NAV

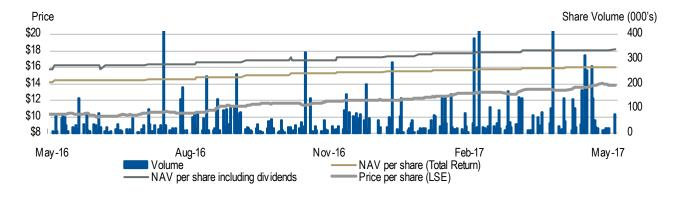
- Extraction Oil & Gas (NASDAQ: XOG): \$23.2 million
- Patheon (NYSE: PTHN): \$22.8 million
- ProAmpac: \$17.4 million

Top 3 Fund Investments by NBPE NAV

- Catalyst Fund III: \$15.1 million
- NB Crossroads Fund XVIII Mid-cap Buyout: \$13.6 million
- Platinum Equity II: \$9.5 million

# LTM ORDINARY SHARE PRICE AND NAV PERFORMANCE (TOTAL RETURN) AND TRADING VOLUME

Income Investments



### **VALUATION METHODOLOGY**

The Company carries its private direct equity investments on its books at fair value using the best information it has reasonably available to determine or estimate fair value. Publicly traded securities are valued based on quoted prices as of the last day of the relevant period less discounts to reflect legal restrictions, if any, that affect marketability. The Company determines such values for publicly traded securities held directly as well as known public positions held in the underlying private direct equity investments on a look-through basis. The Company estimates fair value for private interests based on a methodology that begins with the most recent information available from the general partner of the underlying fund or the lead investor of a direct equity investment, and considers subsequent transactions, such as drawdowns or distributions, as well as other information judged to be reliable that reports or indicates valuation changes, including realizations and other portfolio company events. The Company proactively re-values its investments before it has received updated information from the fund manager or lead investor if it becomes aware of material events that justify a change in valuation. If the Company concludes that it is probable an investment will be sold, the Company will adjust the fair value to the amount the Company expects to realize from the sale, net of transaction costs.

For debt investments, the Company estimates the enterprise value of each portfolio company and compares such amount to the total amount of such portfolio company's debt, as well as the level of debt senior to our interest in such portfolio company. Estimates of enterprise value are based on a specific measure (such as EBITDA, free cash flow, net income, book value or NAV) believed to be most relevant for the given portfolio company and compares this metric in relation to comparable company valuations (market trading and transactions) based on the same metric. In determining the enterprise value, the Company will further consider the portfolio companies' acquisition price, credit metrics, historical and projected operational and infinancial performance, liquidity as well as industry trends, general economic conditions, scale and competitive advantages along with other factors deemed relevant. Valuation adjustments are made if estimated enterprise value does not support the value of the debt security in which the Company is invested and securities senior to NBPE's position.

If the principal repayment of debt and any accrued interest is supported by the enterprise value analysis described above, the Company will next consider current market conditions including pricing quotations for the same security and yields for similar investments. To the extent market quotations for the security are available, the Company will take into account current pricing and liquidity. Liquidity may be estimated by the spread between bid and offer prices and other available measures of market liquidity, including number and size of recent trades and liquidity scores. If the Company believes market yields for similar investments have changed substantially since the pricing of our security, the Company will perform a discounted cash flow analysis, based on the expected future cash flows of the debt securities and current market rates. The Company will also consider the maturity of the investment, compliance with covenants and ability to pay cash interest when estimating the fair value of our debt investment.

### TRADING VOLUME

During the month of May, NBPE's aggregate trading volume on the London Stock Exchange, Euronext Amsterdam, and over-the-counter trading platforms was 1,939,487 Class A ordinary shares, which represents an average daily trading volume of approximately 96,974 Class A ordinary shares.

On 31 May 2017, FTSE Russell announced that NBPE had qualified for inclusion in the FTSE UK Index Series, with inclusion effective from 19 June 2017.

# INVESTMENT MANAGER

**REGISTERED OFFICE** 

NB Alternatives Advisers LLC 325 N. Saint Paul Street Suite 4900 Dallas, TX 75201 Email: <u>IR NBPE@nb.com</u> Tel: +1.214.647.9593 Fax:+1.214.647.9501 NB Private Equity Partners Limited St. Peter Port, Guernsey GY1 4HY
P.O. Box 225 Channel Islands
Heritage Hall, Le Marchant Street Tel.+44-(0)1481.716.000
www.nbprivateequitypartners.com Fax.+44-(0)1481.728.452

- 1. Figures provided are unaudited and subject to change. Certain numbers may not total due to rounding
- 2. Other includes realised gains, investment income not classified as yield income, expenses, the ZDP liability and value changes to other assets and liabilities.
- 3. NBPE declared a \$0.25 per Share dividend on 23 January 2017, paid on 28 February 2017 (£0.20, based on a GBP/USD rate of \$1.243). On an annualised basis, this dividend payment represents a dividend yield of 3.2% based on the estimated 31 May 2017 NAV and 3.7% based on the London Stock Exchange closing price of £10.70 on 31 May 2017.
- 4. The diversification analysis by asset class and investment type is based on the fair value of underlying direct/co-investments and fund investments. The diversification analysis by year of investment, geography and industry is based on the diversification of underlying portfolio company investments at fair value as estimated by the Investment Manager. The year of investment is calculated at the portfolio company level and is defined as the date of capital deployment into a particular underlying investment. The diversification by year of investment also includes an allocation of net cash flows and valuation adjustments made since financial statements were last received from the investment sponsor. Accordingly, the actual diversification of the Company's investment portfolio and the diversification of the Company in the folion of t
- 5. Direct equity investment diversification includes all equity, including associated equity from income investments.
- 6. Based on 31 May 2017 GBP/USD FX of \$1.291 and 30 April 2017 GBP/USD FX of \$1.294.

This document is not intended to be an investment advertisement or sales instrument; it constitutes neither an offer nor an attempt to solicit offers for the securities described herein. This report was prepared using financial information contained in NBPE's books and records as of the reporting date. This information is believed to be accurate but has not been audited by a third party. This report describes past performance, which may not be indicative of future results. None of NBPE or the Investment Manager accepts any liability for actions taken on the basis of the information provided.

NBPE is registered with the Dutch Authority for the Financial Markets as a collective investment scheme which may offer participations in The Netherlands pursuant to article 2:66 of the Financial Markets Supervision Act (Wet op het financiael toezicht). All investments are subject to risk. Past performance is no guarantee of future returns. Prospective investors are advised to seek expert legal, financial, tax and other professional advice before making any investment decision. The value of investments may fluctuate. Results achieved in the past are no guarantee of future results.